Alaska Department of Education & Early Development

AK STAR and Alaska Science Assessments Recommended Cut Scores – July 13, 2022



Standard Setting Process





Standard Setting Process

- Stakeholder representation
- Bookmark Procedure
- Based on academic expectations outlined in the Alaska academic standards and Achievement Level Descriptors (ALDs)
- Can vs. Should
- Validation Summer 2023

Contextual Factors





Contextual Factors

- COVID-19 impacts
 - Varied modes of teaching and learning
 - Shifts in student population
 - Lower participation rates in testing
- New assessments platform, format, content
- Inexperienced test-takers
- Persistent gaps carried forward from 2019 + prior

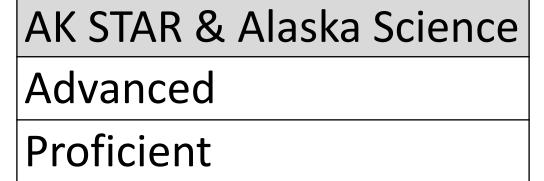
Recommended Cut Scores





Assessment Reporting - Achievement Categories







Needs Support

Approaching



English Language Arts (ELA) 3-9 Recommended Cut Scores



	Cut Scores			Impact Data*			
ELA	Approaching	Proficient	Advanced	Needs Support	Approaching Proficient	Proficient	Advanced
				76.1%		23.9%	
Grade 3	1566	1589	1599	39.5%	36.6%	11.2%	12.7%
	1572	1504	1612	69.3%		30.7%	
Grade 4	1572	1594	1612	38.2%	31.1%	17.9%	12.8%
	1571	1506	1620	56.1%		43.9%	
Grade 5	1571	1596	1630	24.4%	31.7%	34.4%	9.5%
	1574	1605	1657	56.9%		43.1%	
Grade 6	1574	1605	1657	23.8%	33.1%	38.1%	5.0%
	1500	1610	1654	69.8%		30.1%	
Grade 7	1598	1618	1654	50.0%	19.8%	22.8%	7.3%
	1505	1622	1652	68.4%		31.6%	
Grade 8	1595	1622	1652	44.7%	23.7%	19.1%	12.5%
	1600	1630	1674	69.3%		30.6%	6%
Grade 9	1600	1629	1674	46.4%	22.9%	23.0%	7.6%



Mathematics 3-9 Recommended Cut Scores



	Cut Scores			Impact Data*			
Math	Approaching	Proficient	Advanced	Needs Support	Approaching Proficient	Proficient	Advanced
	1513	1530	1548	71.9%		28.0%	
Grade 3	1212	1528	1546	49.2%	22.7%	19.4%	8.6%
	1526	1542	4555	72.6%		27.4%	
Grade 4	1526	1542	1555	50.6%	22.0%	12.7%	14.7%
	4524	1544	4577	60.6%		39.3%	
Grade 5	1531	1544	1577	44.2%	16.4%	29.5%	9.8%
	1542	1500	1504	70.0%		30.0%	
Grade 6	1543	1566	1594	45.0%	25.0%	20.3%	9.7%
	4552	1505	1622	78.7%		21.3%	
Grade 7	1552	1585	1632	50.7%	28.0%	17.7%	3.6%
	4507	1610	1.6.4.4	86.0%		14.0%	
Grade 8	1587	1610	1644	72.6%	13.4%	9.3%	4.7%
	4570	4.605	1647	79.6%		20.4%	
Grade 9	1578	1605	1647	62.1%	17.5%	14.2%	6.2%



Science 5, 8, 10 Recommended Cut Scores



	Cut Scores			Impact Data*			
Science	Approaching	Proficient	Advanced	Needs Support	Approaching Proficient	Proficient	Advanced
Grade 5	580	616	673	33.1%	24.5%	42.4%	
						31.5%	10.9%
Grade 8	586	613	656	44.5%	20.4%	35.1%	
						24.8%	10.3%
Grade 10	571	601	642	39.0%	23.9%	37.1%	
						26.0%	11.1%

standard Preliminary data

Impact Data - 2022

Preliminary Impact Data Based on the Standard Setting Process

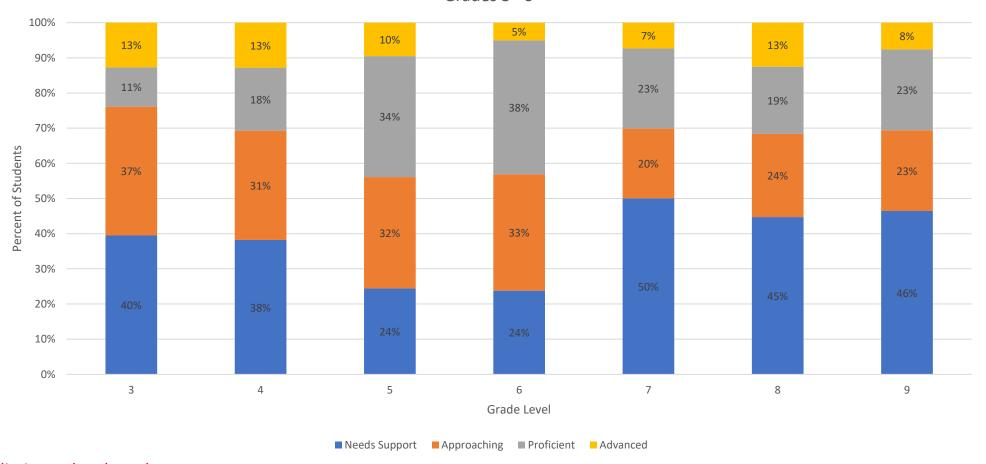




ELA 3-9 Impact Data*



AK Star English Language Arts Grades 3 - 9



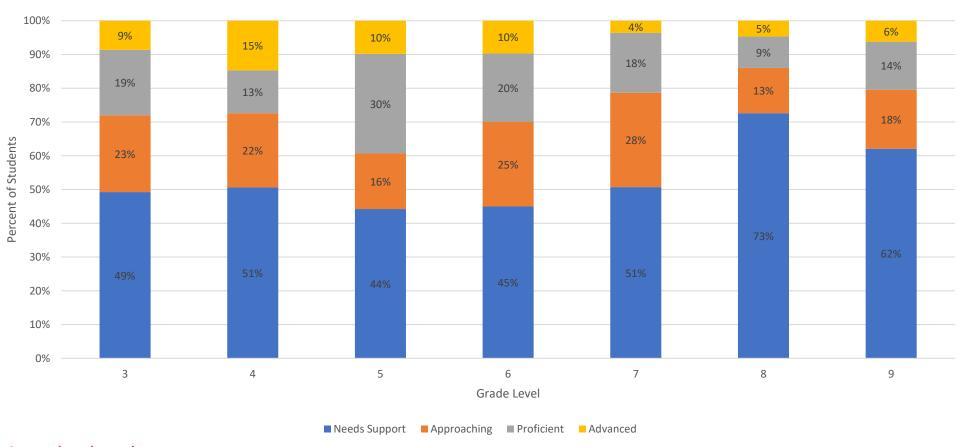
^{*} Preliminary data based on standard setting process



Mathematics 3-9 Impact Data*



AK Star Mathematics Grades 3 - 9

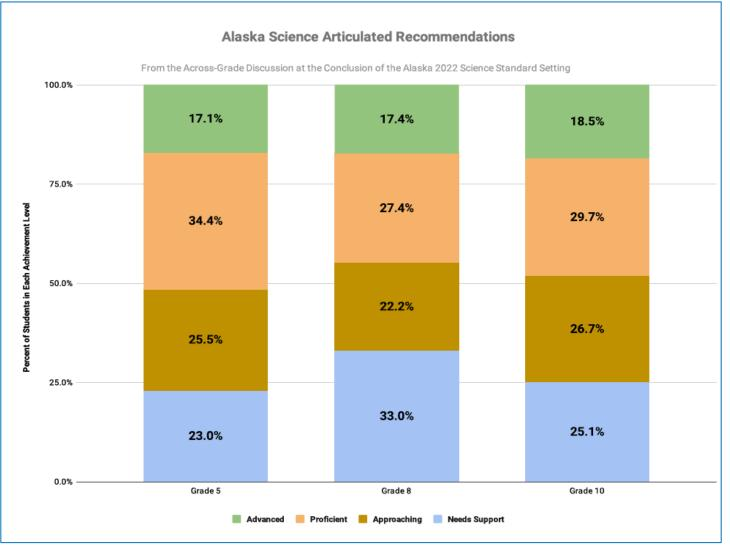


^{*} Preliminary data based on standard setting process









process setting standard on based data Preliminary



DEED Assessments Team

Kelly Manning Elizabeth Greninger

Deputy Director of IEE Assessment Administrator

<u>Kelly.Manning@alaska.gov</u> <u>Elizabeth.Greninger@alaska.gov</u>

(907) 465-8431 (907) 465-8728

Kari Quinto Rachel Schweissing

Assessment Coordinator DTC Liaison

<u>Kari.Quinto@alaska.gov</u> <u>Rachel.Schweissing@alaska.gov</u>

(907) 465-8436 (907) 465-8433